A FAST GRB SOURCE LOCALIZATION PIPELINE FOR THE ADVANCED PARTICLE-ASTROPHYSICS TELESCOPE

Marion Sudvarg, Jeremy Buhler, James Buckley, Wenlei Chen, Zachary Hughes, Emily Ramey, Michael Cherry, Samer Alnussirat, Ryan Larm, and Cristofer Berruz Chungata

For the ADAPT Collaboration

INF

This work was made possible through current and ongoing support from NASA grant 80NSSC19K0625 NASA APRA award 20-APRA20-0148, and NSF award CNS-1763503.

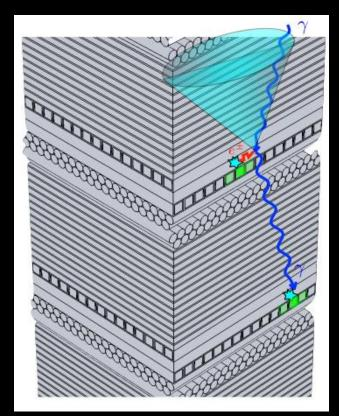
INTRODUCTION

- The Advanced Particle-astrophysics
 Telescope is a space-based observatory
- Surveys the entire sky for gamma-ray sources
- Needs to rapidly communicate with narrowband instruments for follow-up observations.
- APT will fly with low-powered computing hardware
- We have developed an efficient pipeline to localize GRBs in real-time



RECONSTRUCTION PROBLEM

- We focus on energies in Compton regime
- The GRB's source can be constrained to a circle defined by:
 - The vector described by the first two interactions
 - The scattering angle determined by the Compton law
- The detector reports a sequence of interactions
- Order is unknown
- Need to reconstruct interaction order to determine coordinates and energies of first two interactions

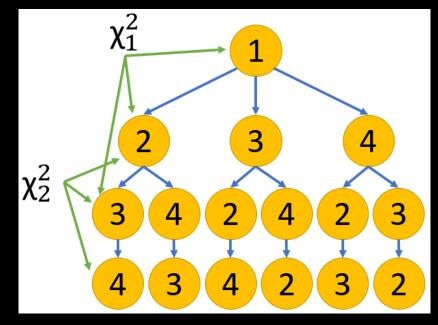


RECONSTRUCTION METHODS

- Based on Boggs and Jean 2000
- Infer the ordering that minimizes:

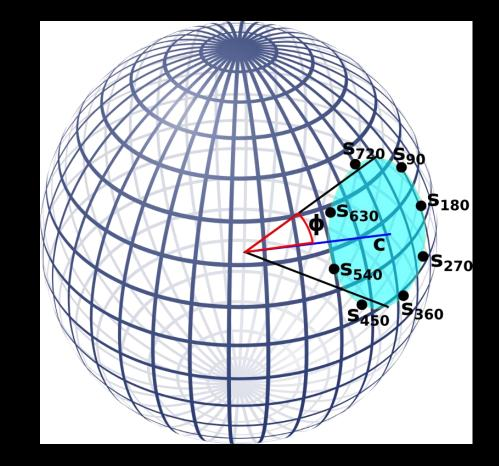
$$\chi^{2} = \sum_{i=2}^{N-1} \chi_{i}^{2} = \frac{1}{N-2} \sum_{i=2}^{N-1} \frac{(\eta_{i} - \eta_{i}')^{2}}{\delta \eta_{i}^{2} + \delta {\eta_{i}'}^{2}}$$

- Represents disagreement between measured angles and those implied by the Compton law
- We implement a tree traversal
- Computation of the χ^2 contribution for a common initial subsequence need only happen once
- We can prune the tree as it is traversed




INITIAL SOURCE APPROXIMATION

- Reconstruction propagates an annulus $<\!c, \phi$, $\sigma\!>$
- Multiple annuli allow us to infer a source direction
- We sample multiple annuli
- Estimate a likely source direction contained within each one
- Average these source estimates to compute a rough approximation



ITERATIVE LEAST-SQUARES REFINEMENT

- We take the initial approximation
- Identify annuli close to this approximation
- Use these annuli as inputs to least-squares problem
- Approximation updated with solution
- Iterate 20 times to get final source estimate



RESULTS

- Localization Accuracy
- All listed values in degrees
- 1000 trials for each fluence

Fluence	Mean Error	Std Dev	68% Containment	95% Containment
0.03 MeV/cm ²	2.15	1.22	2.53	4.42
0.1 MeV/cm ²	1.21	0.64	1.45	2.32
0.3 MeV/cm ²	0.70	0.36	0.87	1.32
1.0 MeV/cm ²	0.35	0.20	0.42	0.72

- Execution Times
- Tested on Raspberry Pi 3 Model B+
- 200 trials for each fluence

